MAAM-009450

Broadband CATV 3-Way Active Splitter with default loop-through Switch 50 - 1100 MHz

Rev. V3

Features

- Always ON loop-thru path
- · 3-Way Splitter
- 3.0 dB Gain
- +15 dBmV /Channel Input
- 3.8 dB Noise Figure
- Lead-Free 3 mm 12-Lead PQFN Package
- RoHS* Compliant and 260°C Reflow Compatible

Description

The MAAM-009450 CATV 3-way active splitter with the default loop-through path is a GaAs MMIC which exhibits low noise figure and distortion in a lead-free 3mm 12-lead PQFN plastic package. The design features 75 Ω inputs and outputs.

The MAAM-009450 is ideally suited for multi-tuner set top boxes, home gateways, and other broadband internet based applications.

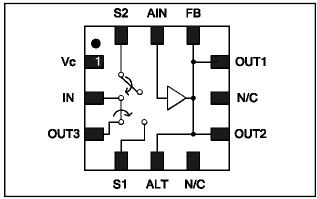
The MAAM-009450 is fabricated using MACOM's E/D pHEMT process to realize default loop-through operation, low noise and low distortion. The process features full passivation for robust performance and reliability.

Ordering Information 1,2

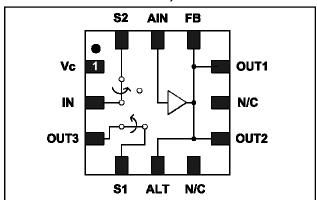
Part Number	Package
MAAM-009450-TR1000	1000 piece reel
MAAM-009450-TR3000	3000 piece reel
MAAM-009450-001SMB	Sample Test Board

- 1. Reference Application Note M513 for reel size information.
- 2. All sample boards include 5 loose parts.

Functional Schematic, Default On, Power Off



Functional Schematic, Power On



Pin Configuration³

Pin No.	Pin Name	Description
1	V _C	Voltage Control
2	IN	RF Input
3	OUT3	Loop thru Output
4	S1	Switch In
5	ALT	Alternate Output
6	N/C	No Connection
7	OUT2	RF Output 2
8	N/C	No Connection
9	OUT1	RF Output 1
10	FB/V _{DD}	Amplifier Feedback / Drain Voltage
11	AIN	Amplifier Input
12	S2	Switch Output
13	Paddle	RF and DC Ground

^{3.} The exposed pad centered on the package bottom must be connected to RF and DC ground.

M/A-COM Technology Solutions Inc. (MACOM) and its affiliates reserve the right to make changes to the product(s) or information contained herein without notice.

Visit www.macomtech.com for additional data sheets and product information.

- North America Tel: 800.366.2266 / Fax: 978.366.2266
- Europe Tel: 44.1908.574.200 / Fax: 44.1908.574.300
- Asia/Pacific Tel: 81.44.844.8296 / Fax: 81.44.844.8298

^{*} Restrictions on Hazardous Substances, European Union Directive 2002/95/EC.

MAAM-009450

Broadband CATV 3-Way Active Splitter with default loop-through Switch 50 - 1100 MHz

Rev. V3

Electrical Specifications: Freq. = 1000 MHz, $T_A = 25$ °C, $Z_0 = 75 \Omega^4$

Parameter	Test Conditions	V _{DD}	Vc	Units	Min.	Тур.	Max.
Gain	IN to Out1, Out2 or Out3	5	3.3	dB	2.0	3.0	5.5
Insertion Loss	IN to Out3	0	0	dB	-	0.75	1.0
Noise Figure	IN to Out1, Out2 or Out3	5	3.3	dB	-	3.8	-
Gain Flatness	IN to Out1, Out2 or Out3	5	3.3	dB	-	1.0	-
Input Return Loss	Input	5	3.3	dB	-	12.5	-
Input Return Loss	Input	0	0	dB	-	12.5	-
Output Return Loss	Output	5	3.3	dB	-	10	-
Output Return Loss	Output	0	0	dB	-	10	-
Out to Out Isolation	Out1 to Out2 or Out3	5	3.3	dB	-	23	-
Out to Out Isolation	Out1 to Out2 or Out3	0	0	dB	-	35	-
СТВ	132 Ch, +15 dBmV/Channel at the Input	5	3.3	dBc	-	-65	-
CSO	132 Ch, +15 dBmV/Channel at the Input	5	3.3	dBc	-	-65	-
Reverse Isolation	Out1 to In, Out2 to In	5	3.3	dB	-	31	-
Reverse Isolation	Out3 to In	5	3.3	dB	-	23	-
Reverse Isolation	Out1 to In, Out2 to In	0	0	dB	-	45	-
OIP2	500 MHz, 2-tone, 6 MHz spacing, -10 dBm Pout	5	3.3/0	dBm	-	42	-
OIP3	500 MHz, 2-tone, 6 MHz spacing, -10 dBm Pout	5	3.3/0	dBm	-	20	-
P1dB	500 MHz	5	3.3	dBm	-	7	-
P1dB	500 MHz	5	0	dBm	-	25	-
I _{DD}		5	3.3	mA	-	100	130
Ic		5	3.3	μA	-	205	250

^{4.} The unpowered state is the same as Vcontrol = 0 V

North America Tel: 800.366.2266 / Fax: 978.366.2266
 Europe Tel: 44.1908.574.200 / Fax: 44.1908.574.300

[•] Asia/Pacific Tel: 81.44.844.8296 / Fax: 81.44.844.8298

Rev. V3

Absolute Maximum Ratings^{5,6,7}

Parameter	Absolute Maximum		
Max Input Power	+5 dBm		
V_{DD}	+10.0 V		
V _{CONTROL}	+8.5 V		
Operating Temperature	-40°C to +85°C		
Junction Temperature 8	+150°C		
Storage Temperature	-65°C to +150°C		

- Exceeding any one or combination of these limits may cause permanent damage to this device.
- M/A-COM does not recommend sustained operation near these survivability limits.
- 7. These operating conditions will ensure MTTF > 1×10^6 hours.
- Junction Temperature (T_J) = T_A + Θjc * (V * I)
 Typical thermal resistance (Θjc) = 73 °C/W.

a) For $T_A = 25^{\circ}C$,

T_J = 72 °C @ 5.0 V, 130 mA

b) For $T_A = 85^{\circ}C$,

T_J = 129 °C @ 5.0 V, 120 mA

Truth Table⁹

V _{DD}	V _{CONTROL}	IN - OUT1	IN - OUT2	IN - OUT3
1	1	On	On	On
0	0	Off	Off	On

9. Logic "1" for V_{DD} = +5 volts and $V_{CONTROL}$ = +3.3 volts typical.

Handling Procedures

Please observe the following precautions to avoid damage:

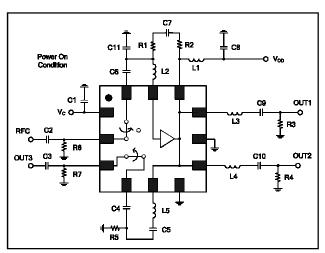
Static Sensitivity

Gallium Arsenide Integrated Circuits are sensitive to electrostatic discharge (ESD) and can be damaged by static electricity. Proper ESD control techniques should be used when handling these devices. An external protection circuit using an inexpensive anti-parallel diode pair can be used to protect the IC.

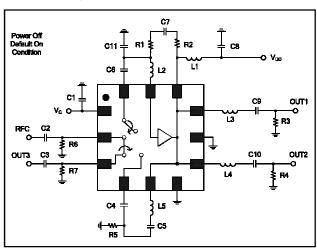
Please reference application note AN3028 on http://www.macomtech.com for further detail.

Schematics Including Off-Chip Components¹⁰

Power On Condition



Power Off, Default on Condition

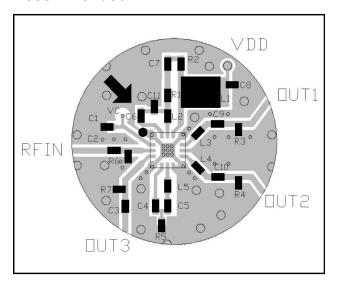


10. The exposed pad centered on the package bottom must be connected to ground for RF, DC and thermal considerations.

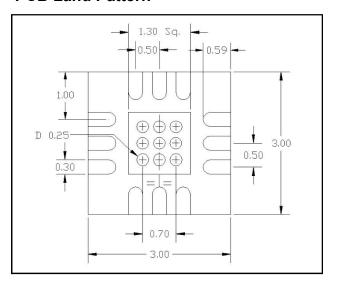
- North America Tel: 800.366.2266 / Fax: 978.366.2266
- Europe Tel: 44.1908.574.200 / Fax: 44.1908.574.300
- Asia/Pacific Tel: 81.44.844.8296 / Fax: 81.44.844.8298

Rev. V3

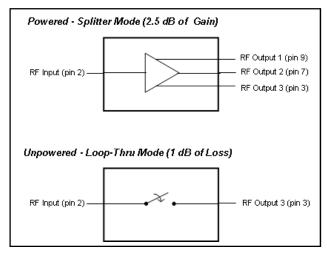
Recommended PCB



PCB Land Pattern



Block Diagram RF Signal Flow



Off-Chip Component Values

Component	Value	Package
C1 - C10	0.01 μF	0402
C11	1.0 pF	0402
L1 ¹¹	1 μH	1210
L2 - L5	7.5 nH	0402
R1, R2	300 Ω	0402
R3, R4	180 Ω	0402
R5	250 Ω	0402
R6, R7	22 kΩ	0402

11. L1 supplied from EPCOS, part number B82422A1102K100

[•] North America Tel: 800.366.2266 / Fax: 978.366.2266

[•] Europe Tel: 44.1908.574.200 / Fax: 44.1908.574.300

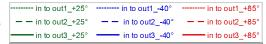
[•] Asia/Pacific Tel: 81.44.844.8296 / Fax: 81.44.844.8298

MAAM-009450

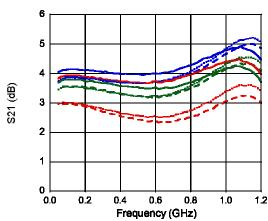
Broadband CATV 3-Way Active Splitter with default loop-through Switch 50 - 1100 MHz

Rev. V3

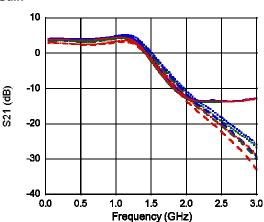
Typical Performance Curves



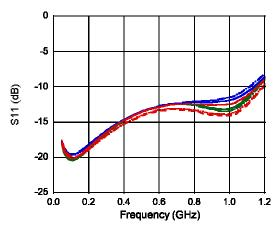




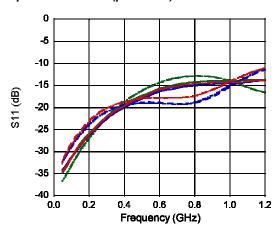
Gain



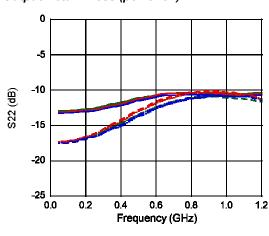
Input Return Loss (power on)



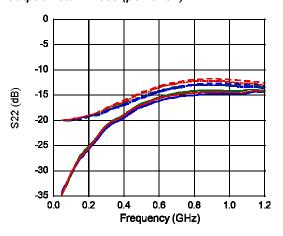
Input Return Loss (power off)



Output Return Loss (power on)



Output Return Loss (power off)



5

M/A-COM Technology Solutions Inc. (MACOM) and its affiliates reserve the right to make changes to the product(s) or information contained herein without notice.

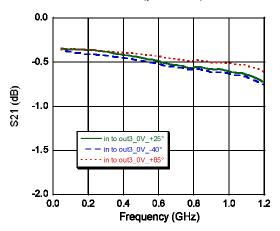
Visit www.macomtech.com for additional data sheets and product information.

- North America Tel: 800.366.2266 / Fax: 978.366.2266
- Europe Tel: 44.1908.574.200 / Fax: 44.1908.574.300
- Asia/Pacific Tel: 81.44.844.8296 / Fax: 81.44.844.8298

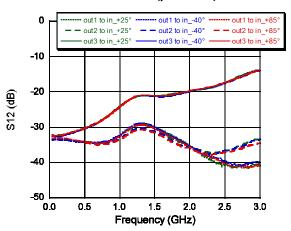
Rev. V3

Typical Performance Curves

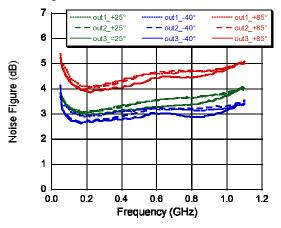
Insertion Loss to 1 GHz (power off)



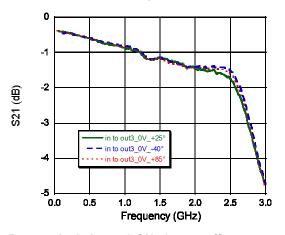
Reverse Isolation to 3 GHz (power on)



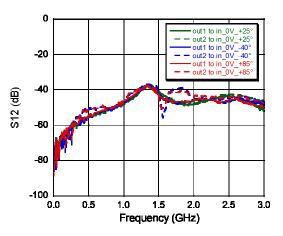
Noise Figure



Insertion Loss to 3 GHz (power off)



Reverse Isolation to 3 GHz (power off)



6

M/A-COM Technology Solutions Inc. (MACOM) and its affiliates reserve the right to make changes to the product(s) or information contained herein without notice.

Visit www.macomtech.com for additional data sheets and product information.

North America Tel: 800.366.2266 / Fax: 978.366.2266

[•] Europe Tel: 44.1908.574.200 / Fax: 44.1908.574.300

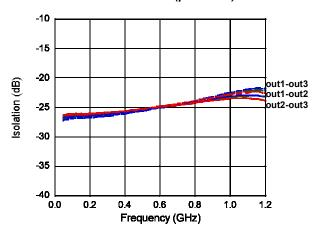
Asia/Pacific Tel: 81.44.844.8296 / Fax: 81.44.844.8298

Rev. V3

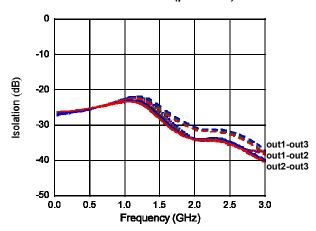
Typical Performance Curves



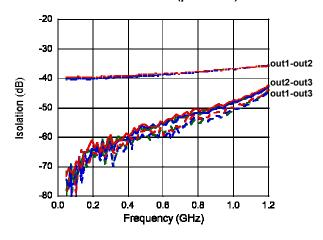
Out to Out Isolation to 1 GHz (power on)



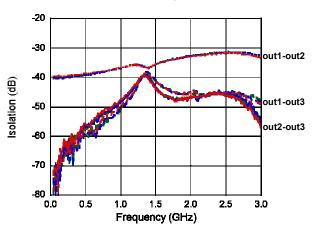
Out to Out Isolation to 3 GHz (power on)



Out to Out Isolation to 1 GHz (power off)



Out to Out Isolation to 3 GHz (power off)



7

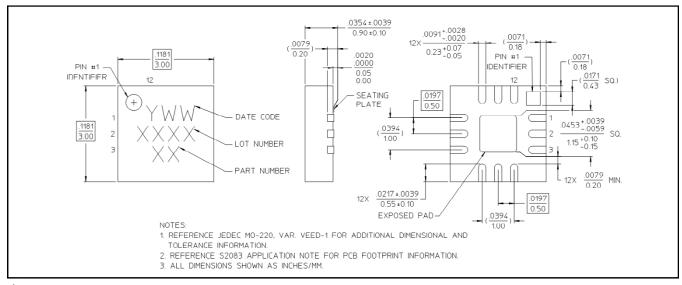
North America Tel: 800.366.2266 / Fax: 978.366.2266

[•] Europe Tel: 44.1908.574.200 / Fax: 44.1908.574.300

Asia/Pacific Tel: 81.44.844.8296 / Fax: 81.44.844.8298

Rev. V3

Lead-Free 3 mm 12-Lead PQFN[†]



Reference Application Note S2083 for lead-free solder reflow recommendations. Meets JEDEC moisture sensitivity level 1 requirements. Plating is 100% matte tin plating over copper.